# 2018-19

## **STUDENT SATISFACTION SURVEY**

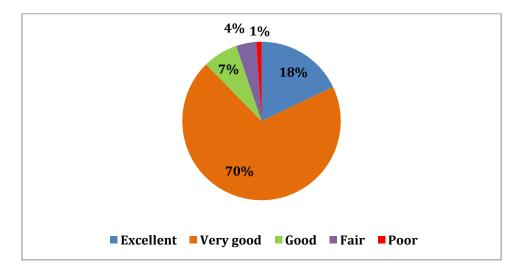


### **Internal Quality Assurance Cell**

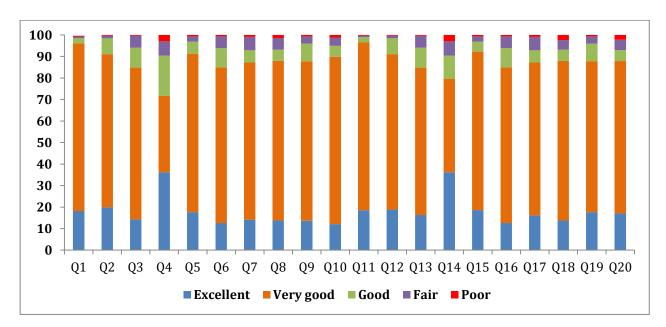
JAYSINGPUR COLLEGE, JAYSINGPUR

#### **STUDENT SATISFACTION SURVEY (2018-19)**

As per UGC guidelines, the Internal Quality Assurance Cell (IQAC), Jaysingpur College, Jaysingpur has been taken the Student Satisfaction Survey (SSS) for the academic year 2018-19. An online feedbacks were collected from students of the various disciplines of Arts, Science, Commerce, Computer science, and Vocational courses. The overall Student Satisfaction Survey (SSS) showed that 18% percent of respondents reported being excellent, 70% were given very good and 7% of students were given a good grade to Jaysingpur College, Jaysingpur. About 4% has been given a fair remark and around 1% of students gave a poor remark.

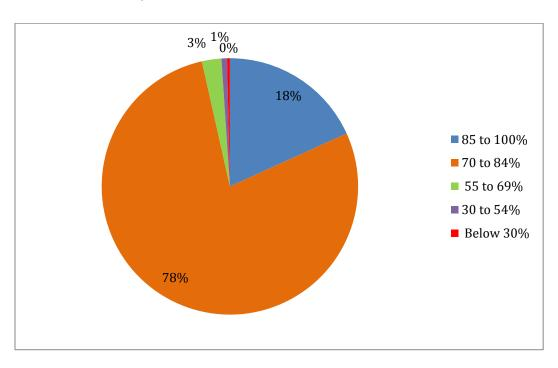


**Overall Student Satisfaction Survey (SSS) Index** 



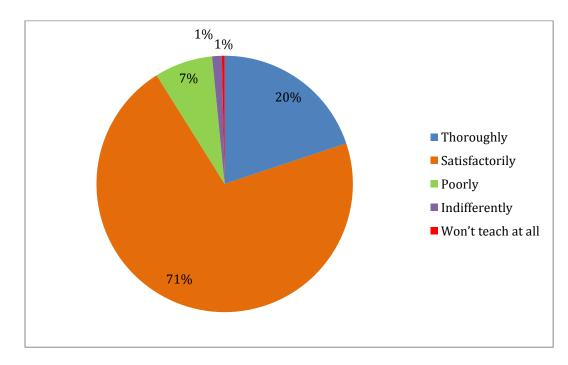
Question wise Overall Student Satisfaction Survey (SSS) Index

The analysis of the response of the students on all questions of Student Satisfaction Survey (SSS) is appended below:

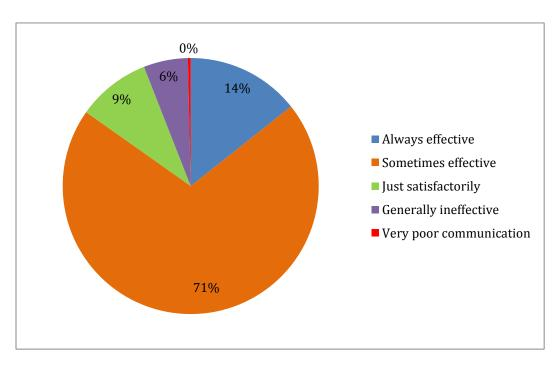


#### Q 1. How much of the syllabus was covered in the class?

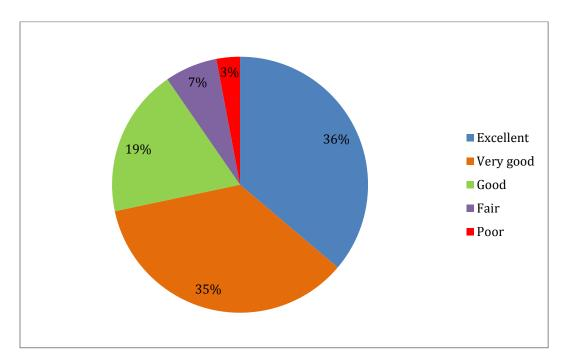
Q 2. How well did the teachers prepare for the classes?

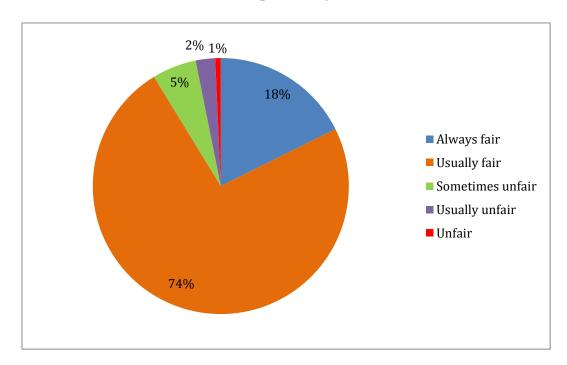


#### Q 3. How well were the teachers able to communicate?



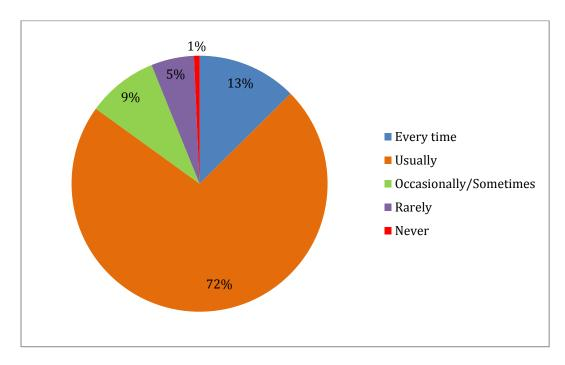
#### Q 4. The teacher's approach to teaching can best be described as-



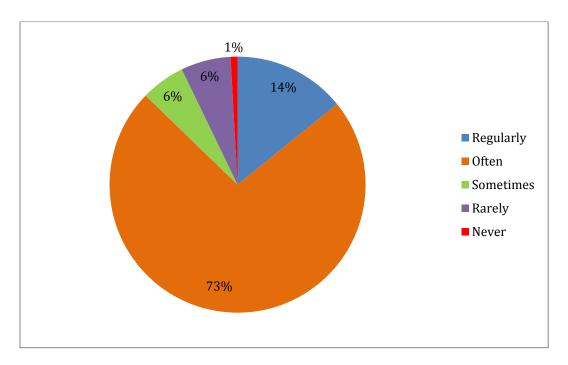


#### **Q 5.** Fairness of the internal evaluation process by the teachers.

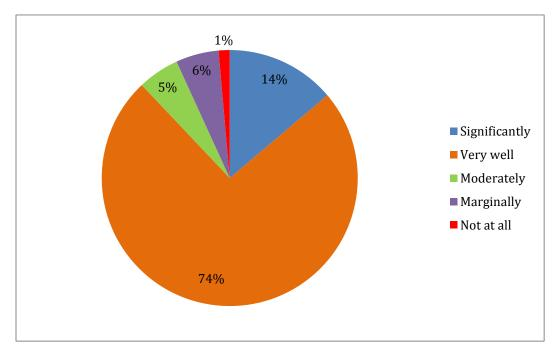
#### Q 6. Was your performance in assignments discussed with you?

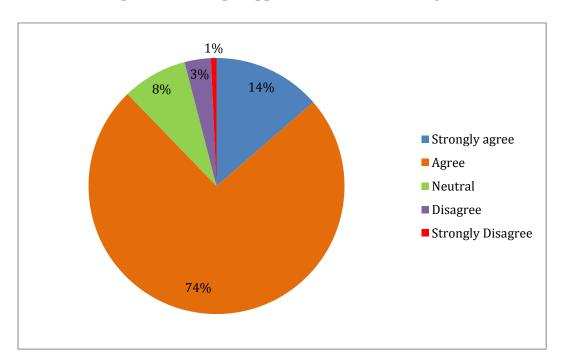


Q 7. The institute takes active interest in promoting internship, student exchange, and field visit opportunities for students.



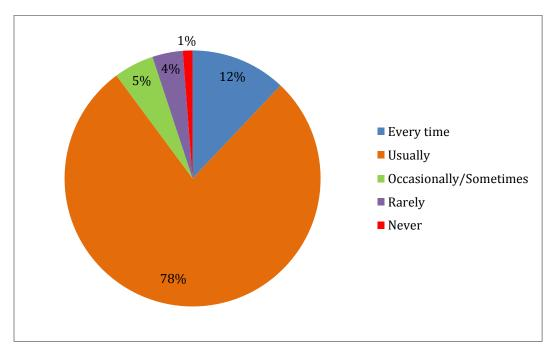
Q 8. The teaching and mentoring process in your institution facilitates you in cognitive, social and emotional growth.

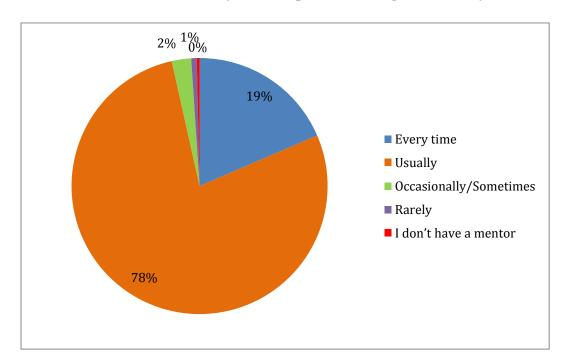




**Q 9.** The institution provides multiple opportunities to learn and grow.

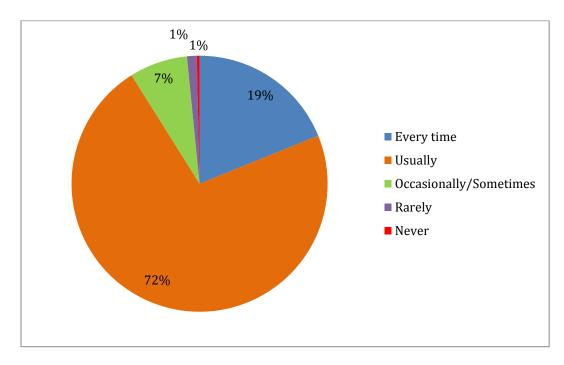
Q 10. Teachers inform you about your expected competencies, course outcomes and programme outcomes.



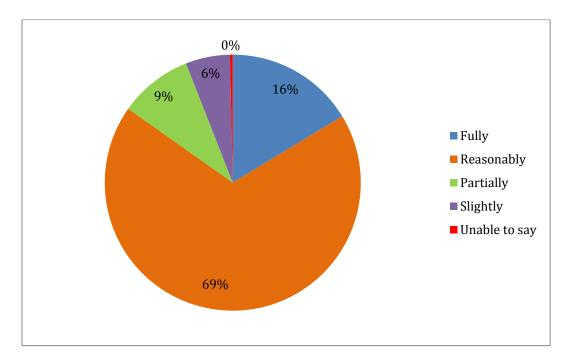


Q 11. Your mentor does a necessary follow-up with an assigned task to you.

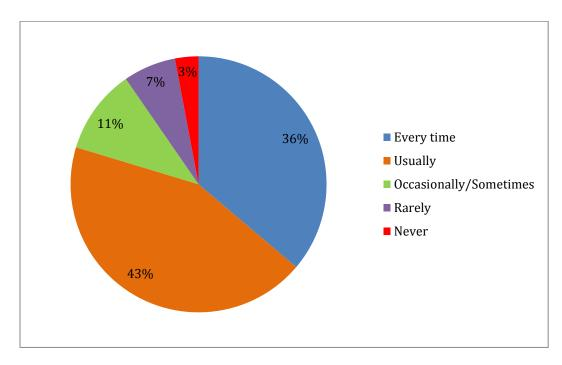
#### Q 12. The teachers illustrate the concepts through examples and applications.

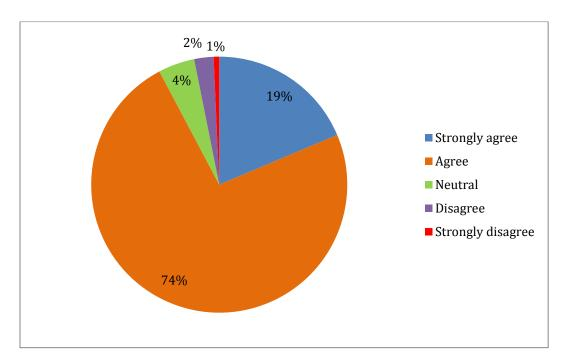


Q 13. The teachers identify your strengths and encourage you with providing right level of challenges.



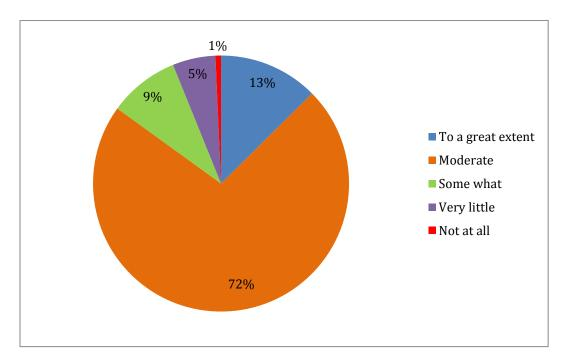
#### Q 14. Teachers are able to identify your weaknesses and help you to overcome them.

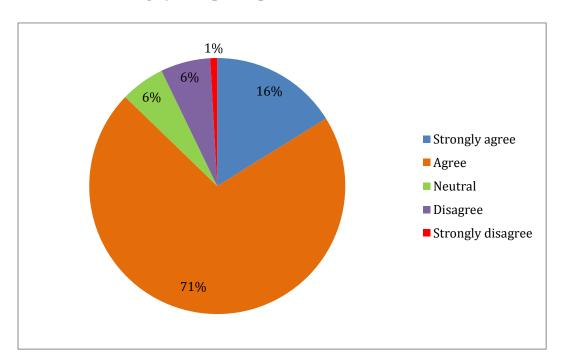




Q 15. The institution makes effort to engage students in the monitoring, review and continuous quality improvement of the teaching learning process.

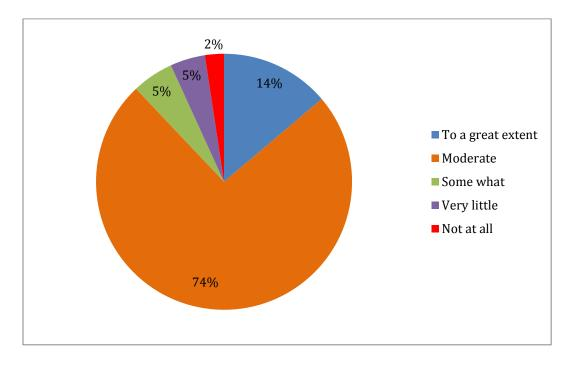
Q 16. The institute/ teachers use student centric methods, such as experiential learning, participative learning and problem solving methodologies for enhancing learning experiences.





Q 17. Teachers encourage you to participate in extracurricular activities.

Q 18. Efforts are made by the institute/ teachers to inculcate soft skills, life skills and employ ability skills to make you ready for the world of work.



- 1% 8% 8% 18% - Above 90% - 70 - 89% - 50 - 69% - 30 - 49% - Below 29%
- Q 19. What percentage of teachers use ICT tools such as LCD projector, Multimedia, etc. while teaching

#### Q 20. The overall quality of teaching-learning process in your institute is very good.

