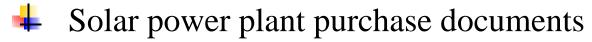
7.1.2


Any other relevant information

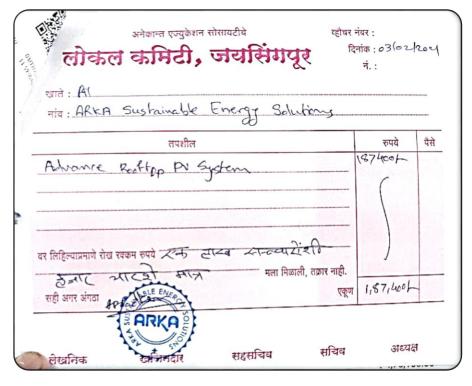


Any other relevant information









Electricity bill (NOV-2020)

Reading Date	KWH		KVAH	RKVAH (LAG)	RKVAH (LEAD)	KW (MD)	KVA (MD)
Current 16-12-2020	2762	34.000	295640.000	108860.000	857.000	0.000	0.00
Previous 31-10- 2020	2697	25.400	295509.000	108798.800	852.000		
Difference	65	08.600	131.000	61.200	5.000		
Multiplying Factor		1.000	1.000	1.000	1.000	1.000	1.00
Consumption	65	09.000	131.000	61.000	5.000	0.000	0.00
LT Metering		0.000	0.000	0.000	0.000	0.000	0.00
Adjustment		0.000	0.000	0.000	0.000		
Assessed Consump		0.000	0.000	0.000	0.000	0.000	0.00
Total Consumption	65	09.000	131.000	61.000	5.000	0.000	0.00
Billed P.F.		000 L.F.			Energy Charges		51,030.5
Billed Demand (KVA)	23	0	De l	362	Demand Charges	8,326.0	
Assessed P.F.			P.F.	1.000	Wheeling Charge @ 01.45		9,438.0
Consumption Type		nits	Rate	Charges Rs.	TOD Tariff EC		-24.2
Industrial		0	00.00	00 00	FAC @ 00.00 Ps/U		00.0
Residential		d	00.00		Electricity Duty (21.00 %)		14,441.7
Commercial		6,509	07.84	51,030.56	other charges		0.00
E.D. on(Rs)	Ra	te %	Amo	unt Rs. Tax on Sale @ 19.04 Ps/U			1,239.3
0.0	0	O			P.F. Penal Charges/P.F. Inc.		-2,406.9
0.00	0	0		0.00	Charges For Excess D	emand	00.0
68,770.4	1	21		14441.79			
TOD Zone	Rate	Units	Demand		Debit Bill Adjustment		00.0
2200 Hrs-0600 Hrs	-01.50	1384	0.00	-2,076.00	TOTAL CURRENT BILL		82,044.5
0600 Hrs-0900 Hrs &	00.00	00.00 2956 0.00		0.00	Current Interest 14-12	-2020	00.3 -169.6
1200 Hrs-1800 Hrs					Principle Arrears		

Electricity bill (FEB-2021)

Reading Date	KWH		KVAH	RKVAH (LAG)	RKVAH (LEAD)	KW (MD)	KVA (MD)
Current 28-02-2021	162	66.000	19060.400	8670.400	356.200	27.260	29.040
Previous 31-01- 2021	117	08.400	13768.400	6323.000	236.600		
Difference	45	57.600	5292.000	2347.400	119.600		
Multiplying Factor		1.000	1.000	1.000	1.000	1.000	1.000
Consumption	14	87.000	5292.000	2347.000	120.000	27.000	29.000
LT Metering		0.000	0.000	0.000	0.000	0.000	0.000
Adjustment		0.000	0.000	0.000	0.000		
Assessed Consump		0.000	0.000	0.000	0.000	0.000	0.000
Total Consumption	14	87.000	5292.000	2347.000	120.000	27.000	29.000
Billed Demand (KVA) Assessed P.F.	23	-			Demand Charges Wheeling Charge @ 0°	1.45	8,326.0 2,156.1
Billed P.F.	0	880 LF			Energy Charges		11,658.0
Consumption Type	Units		Rate		TOD Tariff EC		1,635.70
Industrial		0		00.00	FAC @ 00.00 Ps/U		00.00
Residential	a		00.00		Electricity Duty (21.00 %)		4,992.9
Commercial	1,487		07.84		8 other charges		00.00
E.D. on(Rs)			Amount Rs.		Tax on Sale @ 19.04 Ps/U		283.12
0.00		0			P.F. Penal Charges/P.F. Inc. Charges For Excess Demand		356.64 00.00
00.00	0		0.0		Charges For Excess D	emand	00.00
23,775.93		21		4992.95	Debit Bill Adjustment		00.00
TOD Zone	-01.50	Units	Demand 0 14.00	Charges Rs.	TOTAL CURRENT BILL		29,408.64
2200 Hrs-0600 Hrs 0600 Hrs-0900 Hrs &	-01.50		0 14.00		Current Interest 09-03		00.00
1200 Hrs-1800 Hrs	00.00		0 27.00	0.00	Principle Arrears		1,07,604.23
://wss.mahadiscom.in/wss	/wss						
021				HT/LTIP E-			
0900 Hrs - 1200 Hrs	00.80		0 10.00		Interest Arrears		00.6
1800 Hrs-2200 Hrs	01.10	148	7 29.00	1,635.70	Total Bill (Rounded) Rs		1,37,010.00

LED street light and bulbs purchase bills

